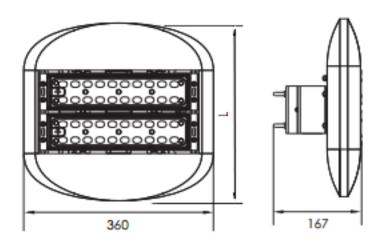


HIGH BAY LIGHT 12FX-BAY-LED-100

Product Description

The LED High Bay Light is based on the latest LED technology. The light features a modular LED light source design based on the unique mechanical structure. It is moistureproof, waterproof, quick-cooling, easy to install and maintain.

Dimensions



50W : L261 x W360 x H167 100W : L337 x W360 XH167 150W : L413 x W360 XH167 200W : L489 x W360 XH167 250W : L565 x W360 XH167 300W L641 x W360 XH167



Specifications

Input Voltage:	90-305VAC
Efficacy:	115lm/W
Power Factor:	≥0.95
CCT:	4000K/ 5000K
CRI:	Ra70
IP Rating:	IP65
Color:	White (RAL9010)
	Silver (RAL9006)
Lifetime:	100,000 hours to 70%
	Lumen maintenance (at 25°C)
Operating Temperature:	-40°C - +55°C

Features & Benefits

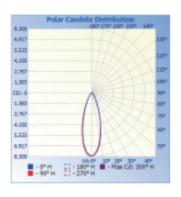
- Aluminum material and good cooling technology extend the service lifetime of the LED light source
- Multiple optional lens design supports various application demands
- Anti-oxidation treatment makes the fixture housing more durable
- Modular design, easy to maintain

Certifications

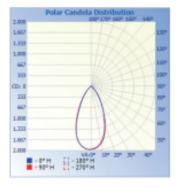




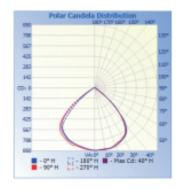
HIGH BAY LIGHT 12FX-BAY-LED-100











SS 100°

	1	2FX-BAY-LED-100 -		4 5
Ordering Information	E	XAMPLE: 12FX-BA	Y-LED-100 - 4	0 - 40- SL-D
1. Product Series	2. Wattage	3. Color Temperature	4. Optics	5. Mounting
12FX-BAY-LED-100 HIGH BAY LIGHT	50 = 50W 100 = 100W 150 = 150W 200 = 200W 250 = 250W 300 = 300W	40 = 4000K 50 5000K	SU SV SS	C = Ceiling P + Pendant